
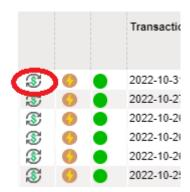
Smart Store Platform Support:

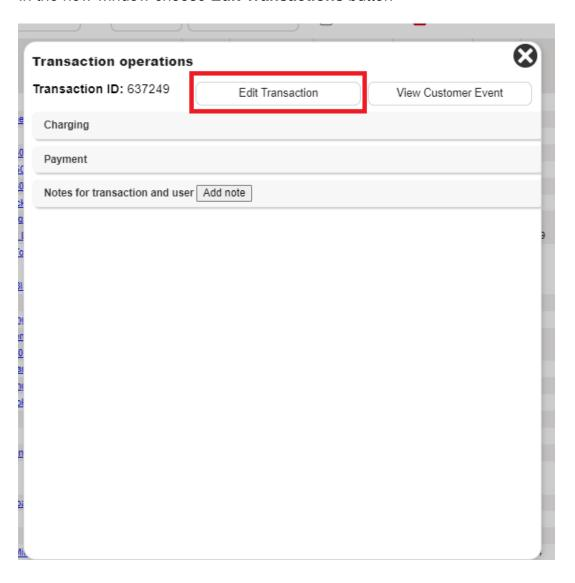
Edit Transactions



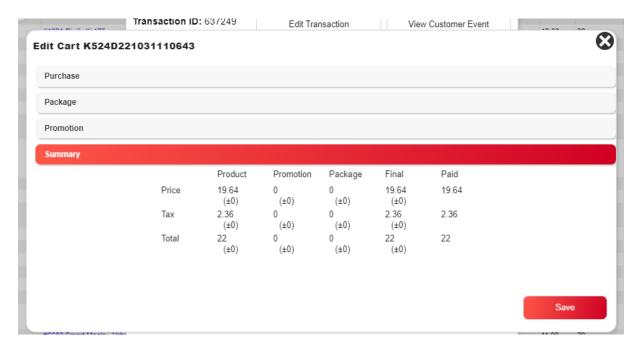




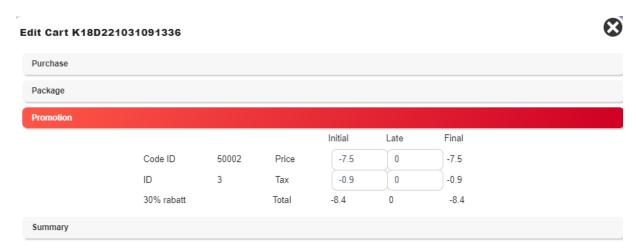
In the new window choose Edit Transactions button



Edit cart popup will first show a summary for the transaction with initial prices and discounts. Final column shows how much is the total price for the transaction and paid column is from payment log and it shows how much was charged.

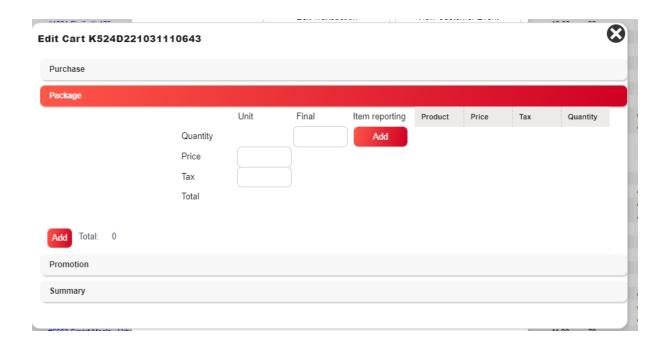


Under **Promotion** tab, you can't change the code or ID, but you can edit the amount (discount).

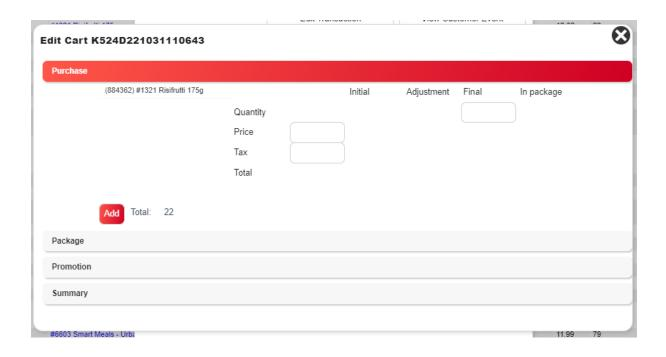




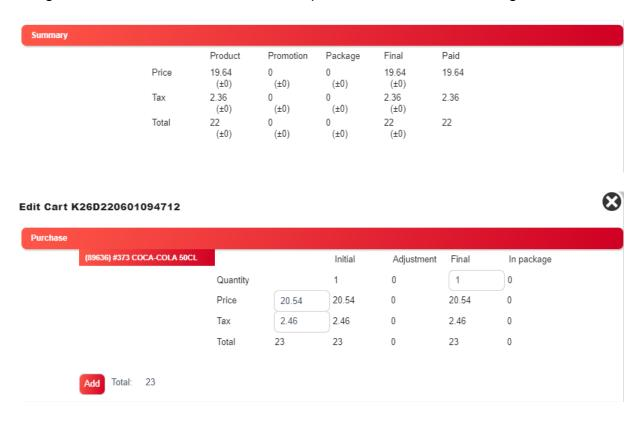
Under **Package tab** you can edit used package or add a new one. At this point it is only possible to edit the prices for the package that has been used



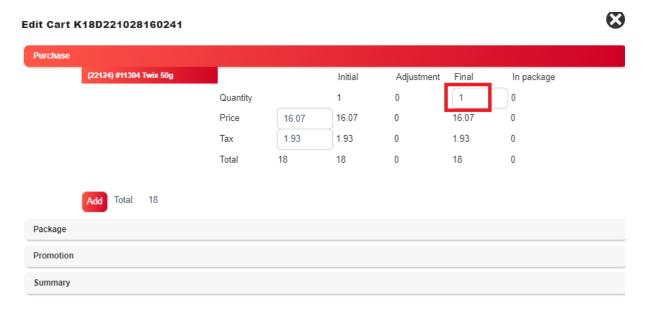
On the **Purchase tab**, you can edit prices for the purchased product, add new or remove current products.



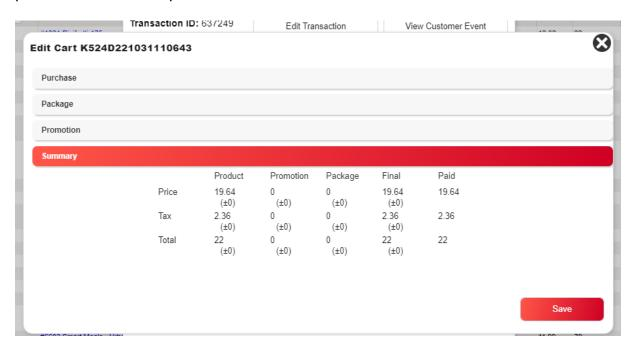
Images below show how transaction and product looked before editing.



To edit number of products in the cart, type new amount in the Final field and new changes will be visible in Adjustment column. Use add button to add missing product.



At the same time, summary tab has been updated too. We press save if we are pleased with the new prices.



We will get a popup to confirm changes one more time. In case system detects a potential issue, you will be notified about that too.



One or more potential issues were detected Please resolve any issues before proceeding or there might be problems with processing the transaction. Check the 'Acknowledge' box to proceed regardless. Issues: Promotion: no promotion selected but prices set, -10 price, 0 tax Acknowledge Cancel Confirm



